

INSTALLER TO PROVIDE GROMMETS

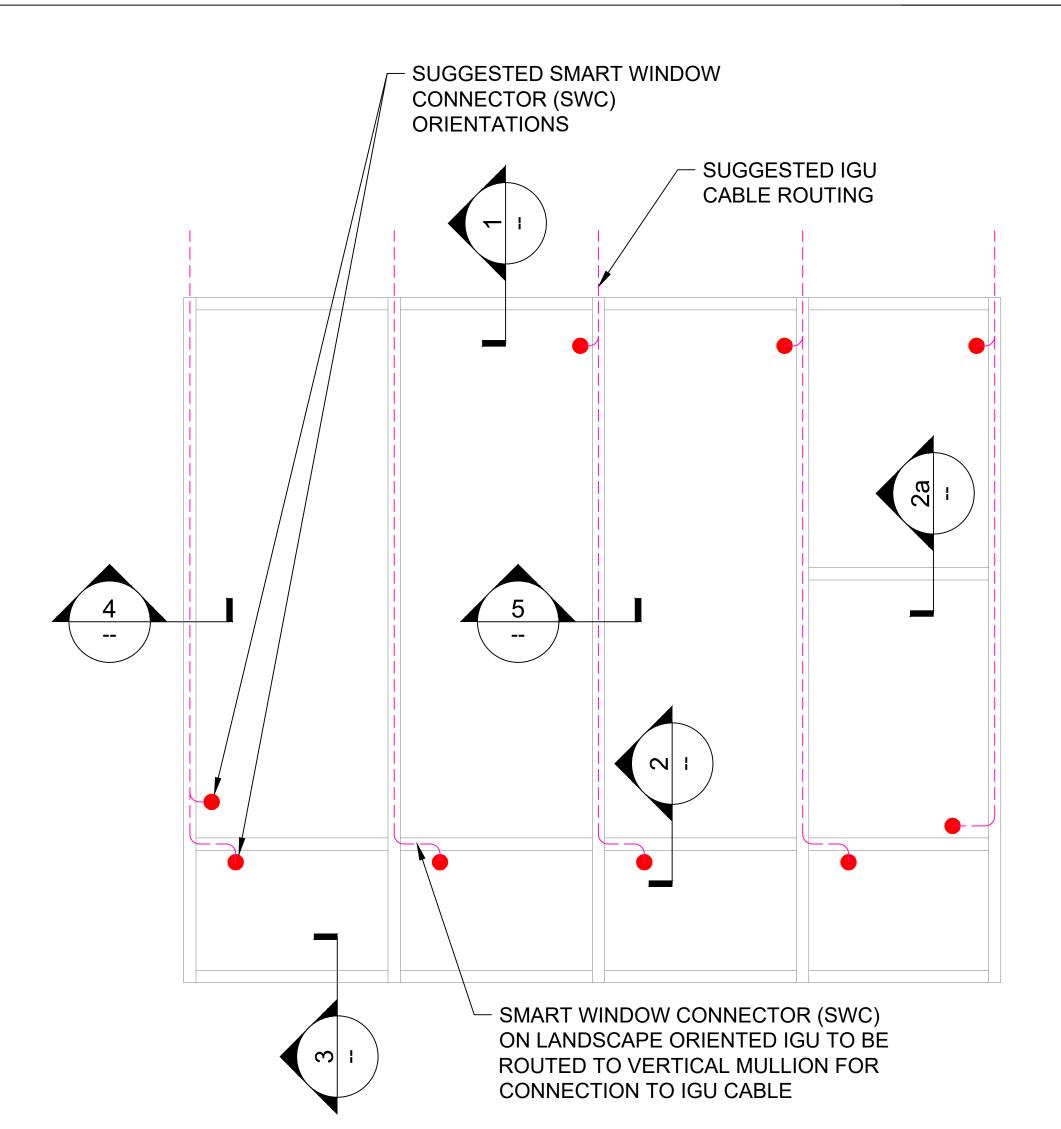
AT ALL FRAME PENETRATIONS WHERE POSSIBLE TO AVOID CABLE DAMAGE.

- INSTALLER TO LABEL IGU CABLES WITH IGU NAME TO WHICH IT IS CONNECTED.
- WHEN GLAZING POCKET CANNOT ACCOMMODATE IGU/SWC, INCORPORATE SERVICE LOOP INTO IGU CABLING. MAKE CONNECTION TO SWC AS YOU ARE GLAZING AND PUSH CONNECTOR THROUGH HOLE AND INTO MULLION.

OPTIONAL IGU

CABLE ROUTING

NO WIRE ROUTING IN SILL



TYPICAL ELEVATION SCALE: NONE

IGU CABLE CONNECTION TO IGU SWC IN GLAZING POCKET. RUN CABLE TO VERTICAL IN GLAZING POCKET OPTIONAL IGU CABLE ROUTING

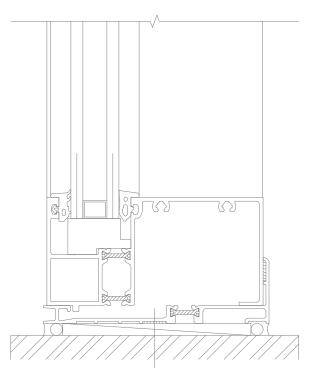
- MIN. 7/16" DIA. HOLE FOR IGU CABLE

TO FILE ALL EDGES SMOOTH. INSTALL SILICONE GROMMET, BACKFILL WITH SILICONE SEALANT. DETAIL 2

DETAIL 2A

HORIZONTAL MULLION

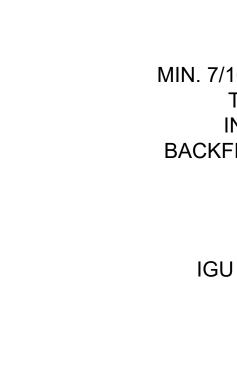
NO CABLE ROUTING IN SILL

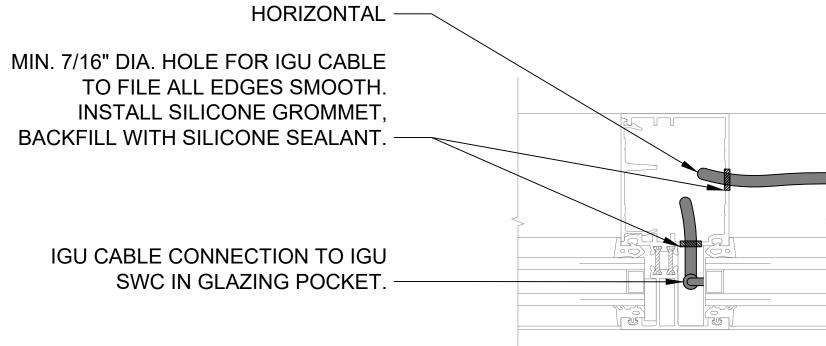


HORIZONTAL MIN. 7/16" DIA. HOLE FOR IGU CABLE TO FILE ALL EDGES SMOOTH. INSTALL SILICONE GROMMET, BACKFILL WITH SILICONE SEALANT.

CABLE FROM

IGU CABLE CONNECTION TO IGU SWC IN GLAZING POCKET.





CABLE FROM

DETAIL 3

HORIZONTAL MULLION

DETAIL 1

HEAD

INSTALLATION DETAILS: FOR YWW 45 T IG - WW

DETAIL 4 LEFT JAMB

DETAIL 5 VERTICAL MULLION

VIEW INC. CONFIDENTIAL: THIS DOCUMENT AND THE INFORMATION CONTAINED IN IT ARE CONFIDENTIAL, AND CANNOT BE COPIED OR DISCLOSED IN WHOLE OR IN PART WITHOUT THE EXPRESS WRITTEN CONSENT OF VIEW, INC.®

view

195 SOUTH MILPITAS BLVD.

MILPITAS, CA 95035

www.viewglass.com

v. 408/263.9200

VIEW, INC.®

SCALE: 1:2